EU Taxonomy Sector Snapshot





The EU Taxonomy is the cornerstone of the EU sustainable finance strategy. It is a classification system that defines sustainable economic activities across six environmental objectives, to scale up sustainable investment.

By offering a common methodology for evaluating the environmental impact of economic activities, the EU Taxonomy ensures that investments align with the EU's environmental objectives, ultimately enabling companies to secure funding for the necessary transition to a net-zero economy.

This report provides an overview of your sector's early implementation of the EU Taxonomy, based on companies' 2023 responses to CDP*. Additionally, CDP has curated a general list of recommendations on how to report accurate and comprehensive taxonomy data to investors through our questionnaires.

Explore the snapshots for other sectors here.

Disclaimer: CDP's latest report found that companies in any given sector may have widely differing economic activities that may or may not be under the scope of the EU Taxonomy. Therefore, we recommend caution when analyzing sector averages related to Taxonomy alignment. To hold companies accountable to the same benchmark, activity-level clustering is encouraged.

*The following report has been prepared by CDP using the public responses from the CDP 2023 Climate Change questionnaire. Sectors are based on CDP's Activity Classification System (ACS). The sample includes companies from the EU27 + EFTA that reported information aligned with the EU Taxonomy for sustainable activities.

Alignment of spending/revenue with climate transition

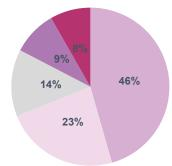
Companies need to report on whether their spending and revenue support their climate transition plan.

Companies can use the EU Taxonomy to improve their environmental performance and to attract investors. This tool can also be used by companies to inform and add credibility to the progress being made on their commitment to mitigate and adapt to climate change.

Please refer to the CDP Climate Transition Plan technical note for more details.

All EU companies Services companies





518 companies in the Services sector responded to question C3.5

Reporting best practice

These charts show the percent of companies that reported alignment of spending and/or revenue with either a sustainable finance taxonomy or their climate transition plan, in question C3.5.

In 2023, companies could report on both to account for situations where they might have a large share of their activities not covered by the EU Taxonomy, but still considered their alignment to some activities covered by the Taxonomy.

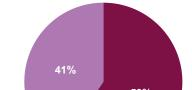
Reported level of alignment with EU Taxonomy

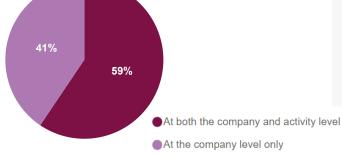
Services companies

By focusing on the activity level, the EU Taxonomy supports companies in their climate transition - by providing incentives for companies to gradually increase their share of green economic activities to attract more investors or possibly new and different types of investors.

71%

All EU Companies





No, but plan to in the next two years

Identify alignment with both

No, and do not plan to in the next two years Identify alignment with our climate transition plan

Identify alignment with a sustainable finance taxonomy

These charts show the number of companies that identify alignment with a sustainable finance taxonomy in C3.5. Of the 518 in the Services sector responding to C3.5, 106 companies reported they identify alignment with a sustainable finance taxonomy.

Reporting best practice

The EU Taxonomy criteria are defined at the level of economic activities. Therefore, assessing the degree of alignment of a company with the EU Taxonomy requires checking the performance of its activities against the criteria (see page 3).

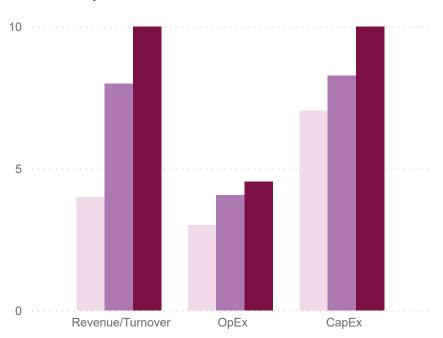
Consequently, companies disclosing alignment against the EU Taxonomy should be reporting information at both company and activity level, in question

Spending/revenue aligned with EU Taxonomy at company level

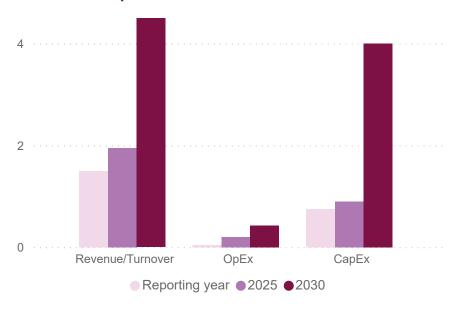
Question C3.5a requests information to be provided at the company (organizational) level. Companies that indicated alignment at both the company and activity level have the opportunity to provide activity-level information in the subsequent question, **C3.5b**.

These graphs show the median percentage share of company-wide spending and/or revenue aligned with the EU Taxonomy – for each financial metric (ie CapEx, OpEx, and revenue/turnover).

All EU companies



Services companies



Revenue/Turnover, OpEx and CapEx are presented in median values. The figures exclude companies that do not use the EU Taxonomy to identify spending/revenues in line with their climate transition.

Reporting best practice

1) Reporting on all financial metrics

A high share of capital expenditure (CapEx) alignment with the EU Taxonomy is a positive signal that a company is acting to mitigate risks and address opportunities connected to the climate transition.

Incomplete answers do not allow for this important data to be accurately interpreted by investors. Companies should calculate and report on all financial metrics. In case a number to be reported is zero, companies should insert a zero instead of leaving blank cells.

2) Reporting alignment figures

- Reporting year figures should be based on the company's financial statement for the reporting year, consistent with the organizational boundary as disclosed in question C0.5.
- Forward-looking figures (2025/2030) are part of a company's ambitions to increase alignment and inform stakeholders about the planned trajectory. This answer should be derived from the company's overall transition plan, referencing the activities targeted for improvement within the period specified. It is acknowledged that figures for future years will be estimates. Assumptions underlying these estimates should also be disclosed under 'Please explain' in question C3.5a.

Top 3 companies in Services with highest % of Taxonomy alignment by KPI

	Company Revenue/turnover		Company CapEx		Company	OpEx
Talanx AG	75.43	Eurazeo	92.00	Eurazeo		79.00
Klepierre	64.00	Global Dominion Access Sa	78.00	JCDecaux SA.		69.70
JCDecaux SA.	49.70	Covivio	75.10	Coor Service Management		54.00

Total number of companies reporting % alignment with EU Taxonomy by KPI

Of the 106 companies in the Services sector reporting they identify alignment to a sustainable finance taxonomy in C3.5, 98 companies report actual KPI values at a company level in C3.5a. The table below gives a breakdown of how many of those companies report a value for each KPI.

	•	Aligned Revenue/Turnover	Aligned CapEx	Aligned OpEx
Sarviona		10	27	22

ervices 49 37 23

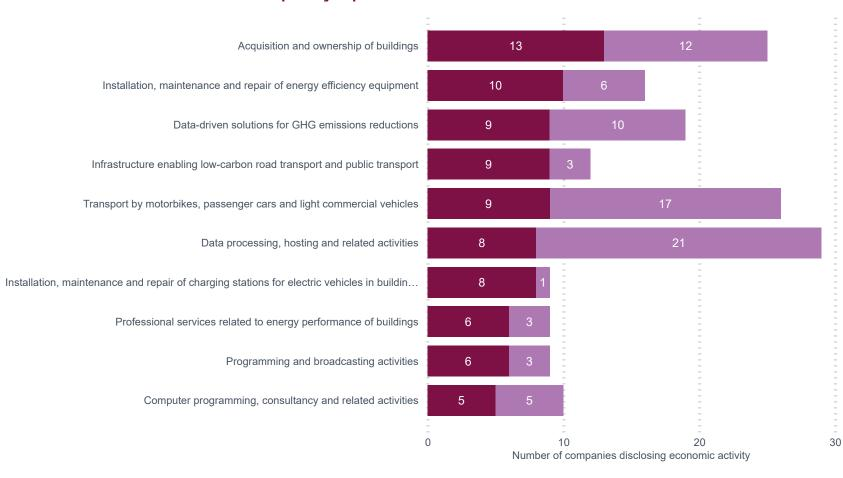
Spending/revenue aligned with EU Taxonomy at activity level

The EU Taxonomy criteria are defined at the level of economic activities. Therefore, assessing the degree of alignment of a company with the EU Taxonomy requires checking the performance of its activities against the criteria (see definition box below).

Companies should disclose the extent to which their spending and revenue are directed at or derived from activities defined as sustainable by the EU Taxonomy. The list of economic activities in the CDP questionnaire corresponds to the EU Taxonomy classification of environmentally sustainable economic activities on climate change mitigation or adaptation.

The graph below shows the most frequently reported economic activities in the Services sector, across all three KPIs and climate objectives.

10 most frequently reported economic activities in Services



Of the 98 companies in the Services sector that report actual KPI values at a company level in C3.5a, 40 companies report KPI values against aligned activities, and 37 companies report KPI values against eligible but not aligned activities in C3.5b.

AlignedEligible but not aligned

Definition of sustainable economic activities

Economic activities are 'eligible' if they are listed in the <u>Climate Delegated Act</u> to the EU Taxonomy Regulation. Eligible economic activities are considered 'aligned' when they meet all EU Taxonomy criteria.

In other words, an activity is considered 'Taxonomy-eligible but not aligned' if an organization generates turnover or invests in capital or operating expenditure corresponding to an activity listed in the Delegated Act, but the activity fails to pass all other EU Taxonomy criteria.

Economic activities qualify as environmentally sustainable under the EU Taxonomy when they:

- Contribute substantially to one or more of the environmental objectives;
- To not significantly harm any of the environmental objectives;
- Are carried out in compliance with the minimum safeguards; and

■ Comply with technical screening criteria.

You can find further information here.

Reporting best practice

Companies should avoid double counting an activity that can be aligned with different environmental objectives as this would inaccurately inflate their numbers.

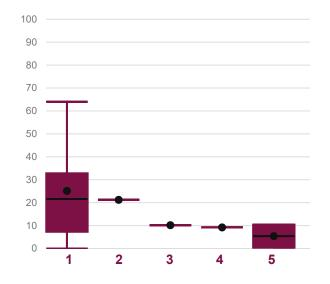
For further information on how to avoid double counting, please refer to the EU Commission's guidance (EU Commission FAQs, p. 15-17).

Taxonomy aligned economic activities

The EU Taxonomy list of sustainable activities will continue to expand over the years. Policymakers have started by including the activities with the highest potential to contribute to the transition to a net-zero economy. You can see examples of activities for your sector in the <u>EU Taxonomy Compass</u>.

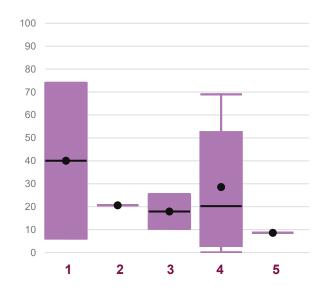
The charts below **show Taxonomy-aligned activities within Services**, ranked by the highest revenue/spending using the **median values**. The averages are illustrated with black dots on the charts, and median values with black lines. Maximum and minimum reported percentages are depicted with coloured lines. The length of the coloured box depicts the interquartile range.

Top 5 economic activities in Services ranked by highest median % Taxonomy aligned revenue/turnover



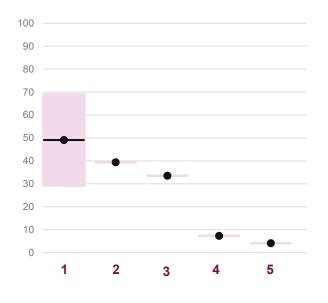
	Economic activity	Max of reported % of total turnover	Company
1	Acquisition and ownership of buildings	64.00	Klepierre
2	Motion picture, video and television program production, sound recording and music publishing activities	21.23	Agora S.A.
3	Computer programming, consultancy and related activities	10.17	INDRA
4	Electricity generation from hydropower	9.20	Italmobiliare
5	Manufacture of low carbon technologies for transport	10.40	EXPLEO

Top 5 economic activities in Services ranked by highest median % Taxonomy aligned CapEx



	Economic activity	Max of reported % of total CapEx	Company
1	Electricity generation using solar photovoltaic technology	74.00	Global Dominion Access Sa
2	Electricity generation from hydropower	20.60	Italmobiliare
3	Renovation of existing buildings	25.40	Alma Media Corporation
4	Acquisition and ownership of buildings	69.00	Klepierre
5	Manufacture of other low carbon technologies	8.60	INDRA

Top 5 economic activities in Services ranked by highest median % Taxonomy aligned OpEx



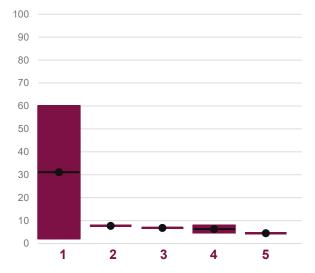
_	Economic activity	Max of reported % of total OpEx	Company
1	Acquisition and ownership of buildings	69.00	Klepierre
2	Close to market research, development and innovation	39.40	Alma Media Corporation
3	Motion picture, video and television program production, sound recording and music publishing activities	33.53	Agora S.A.
4	Electricity generation from hydropower	7.30	Italmobiliare
5	Low carbon airport infrastructure	4.10	AENA SME SA

Taxonomy eligible but not-aligned economic activities

The EU Taxonomy list of sustainable activities will continue to expand over the years. Policymakers have started by including the activities with the highest potential to contribute to the transition to a net-zero economy. You can see examples of activities for your sector in the <u>EU Taxonomy Compass</u>.

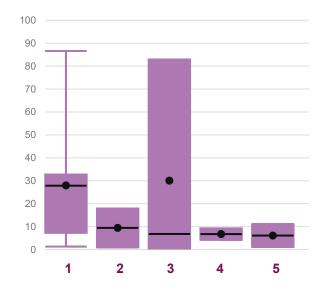
The chart below **show Taxonomy eligible but not aligned activities within Services**, ranked by the highest revenue/spending using the **median values**. The averages are illustrated with black dots on the charts, and median values with black lines. Maximum and minimum reported percentages are depicted with coloured lines. The length of the coloured box depicts the interquartile range.

Top 5 economic activities in Services ranked by highest median % taxonomy eligible not aligned revenue/turnover



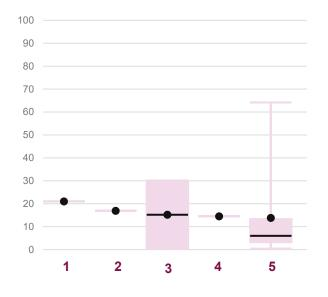
•	Economic activity	Max of reported % of total turnover	Company
1	Motion picture, video and television program production, sound recording and music publishing activities	59.90	Vivendi SE
2	Construction of new buildings	7.70	AFRY AB
3	Close to market research, development and innovation	6.80	AFRY AB
4	Infrastructure for rail transport	7.80	Sweco AB
5	Manufacture of other low carbon technologies	4.50	Sdintech AB

Top 5 economic activities in Services ranked by highest median % taxonomy eligible not aligned CapEx



_	Economic activity	Max of reported % of total CapEx	Company
1	Acquisition and ownership of buildings	86.60	AFRY AB
2	Programming and broadcasting activities	17.90	Sanoma
3	Motion picture, video and television program production, sound recording and music publishing activities	82.90	Vivendi SE
4	Construction of new buildings	9.20	Italmobiliare
5	Manufacture of other low carbon technologies	11.01	Heidelberger Druckmaschinen AG

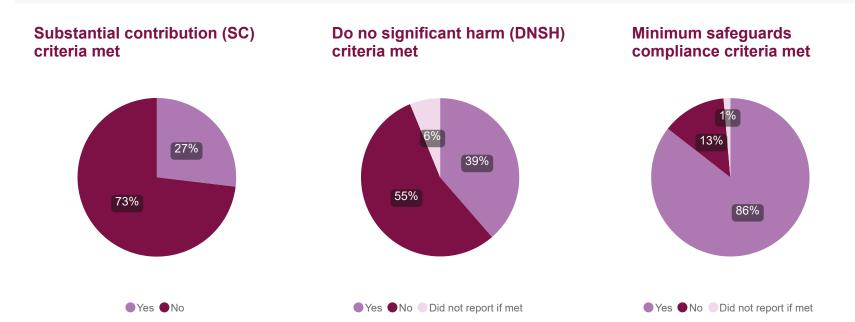
Top 5 economic activities in Services ranked by highest median % taxonomy eligible not aligned OpEx



_	Economic activity	Max of reported % of total OpEx	Company
1	Programming and broadcasting activities	21.00	Sanoma
2	Professional services related to energy performance of buildings	16.90	Coor Service Management
3	Computer programming, consultancy and related activities	30.00	Sanoma
4	Manufacture of other low carbon technologies	14.50	Sdiptech AB
5	Data processing, hosting and related activities	64.17	Wirtualna Polska Holding SA

EU Taxonomy Technical Screening Criteria

The graphs below show the activities reported as eligible but not aligned across all KPIs (CapEx, OpEx, and Turnover/Revenue) for your sector. In **question C3.5b** companies were asked to disclose if the activity reported meets the technical screening criteria for Substantial Contribution (SC) to climate change mitigation and/or climate change adaptation, if it does not significantly harm other environmental objectives (DNSH), and whether it complies with the minimum safeguards required.



Of the 98 companies in the Services sector that report actual KPI values at a company level in C3.5a, 37 companies report KPI values against eligible but not aligned activities in C3.5b

Reporting best practice

Below are general recommendations we encourage companies to consider when reporting EU Taxonomy data through the CDP questionnaire.

- **Disclose information at both company and activity level.** Companies reporting on their EU Taxonomy KPIs are encouraged to disclose the totals aggregated at the company level, **as well as providing the details at economic activity level.** This information is key for stakeholders to understand companies' specific context and transition journey.
- Sum of economic activity level KPIs should match the entity level KPIs. The percentage of aligned KPIs is to be calculated based on the total KPI of the company meaning all the revenues generated by a company, not just the subset of the revenues that are eligible under the EU Taxonomy. Similarly, the sum of aligned and eligible but not aligned KPIs for a specific economic activity contributing to one of the objectives should be equal to the total revenues that the company generates from this specific activity.
- Companies should be consistent in their disclosures of aligned and eligible but not aligned Taxonomy KPIs when providing details at the economic activity level. Reporting zeros over blank values is a good reporting practice and makes the information usable for stakeholders. For example, if a company has 40% of revenues derived from an economic activity that is aligned, it should indicate if it also generates revenues for the same economic activity that is eligible but not aligned.
- Aligned activities should satisfy both the criteria for SC and DNSH. Only eligible but not aligned activities can either fail one of the two or the two. It can be considered best practice to disclose which of the criteria the economic activity is failing, as it is essential to signal companies that are making progress towards alignment at least by going above DNSH levels, even if the SC threshold is not reached yet.
- **DNSH criteria are activity-based**, while minimum safeguards should be evaluated at the entity level. Companies should disclose how they assessed that a specific activity is meeting the relevant criteria, as opposed to giving information on a general approach followed by the company to assess DNSH.
- Best practice for EU Taxonomy KPI disclosure is disclosing on all 3 KPIs (revenue, CapEx, and OpEx) and on both climate change mitigation and adaptation objectives. The latter are not optional disclosures but regulatory requirements.



For further information

General inquires finaction@cdp.net



With the contribution of the LIFE Programme of the European Union. The content of this report is the sole responsibility of the author and can under no circumstances be regarded as reflecting the position of the European Union.

About CDP

CDP is a global non-profit that runs the world's environmental disclosure system for companies, cities, states and regions. Founded in 2000 and working with more than 740 financial institutions with over \$130 trillion in assets, CDP pioneered using capital markets and corporate procurement to motivate companies to disclose their environmental impacts, and to reduce greenhouse gas emissions, safeguard water resources and protect forests. Over 25,000 organizations around the world disclosed data through CDP in 2023, including more than 23,000 companies – including listed companies worth two thirds global market capitalization - and over 1,100 cities, states and regions. Fully TCFD aligned, CDP holds the largest environmental database in the world, and CDP scores are widely used to drive investment and procurement decisions towards a zero carbon, sustainable and resilient economy. CDP is a founding member of the Science Based Targets initiative, We Mean Business Coalition, The Investor Agenda and the Net Zero Asset Managers initiative. Visit cdp.net or follow us @CDP to find out more.

CDP FinACTION Project

Under the EU-funded <u>FinACTION project</u>, CDP leverages EU LIFE funding to drive market uptake and scale EU ambition and best practice globally through the CDP system while engaging and enabling companies to disclose and act on their environmental impacts in line with ambitious European regulatory requirements and a science-based transition to a net-zero and nature-positive economy.

Important Notice

This document constitutes a non-legal and non-exhaustive guide to regulatory requirements and how reporting through CDP can help CDP stakeholders meet some of these requirements.

The contents of this report may be used by anyone provided acknowledgment is given to CDP. This does not represent a license to repackage or resell any of the data reported to CDP or the contributing authors and presented in this report. If you intend to repackage or resell any of the contents of this report, you need to obtain express permission from CDP before doing so. CDP has prepared the data and analysis in this report based on responses to the CDP 2023 information request. No representation or warranty (express or implied) is given by CDP as to the accuracy or completeness of the information and opinions contained in this report. You should not act upon the information contained in this publication without obtaining specific professional advice. To the extent permitted by law,

CDP does not accept or assume any liability, responsibility or duty of care for any consequences of you or anyone else acting, or refraining to act, in reliance on the information contained in this report or for any decision based on it. All information and views expressed herein by CDP are based on their judgment at the time of this report and are subject to change without notice due to economic, political, industry and firm-specific factors. Guest commentaries, where included in this report, reflect the views of their respective authors; their inclusion is not an endorsement of them. CDP, their affiliated member firms or companies, or their respective shareholders, members, partners, principals, directors, officers and/or employees, may have a position in the securities of the companies discussed herein. The securities of the companies mentioned in this document may not be eligible for sale in some states or countries, nor suitable for all types of investors; their value and the income they produce may fluctuate and/or be adversely affected by exchange rates.

'CDP' refers to CDP Europe (Worldwide) gGmbH, a charitable limited liability company registered under number HRB119156 B at local court of Charlottenburg in Germany. © 2023 CDP. All rights reserved.